

ENDOVASCULAR THERAPEUTICS



05/07 0 c t o b e r 2 0 2 3



BARCELONA

A focus meeting on aorta repair,
lower limb revascularization and endovenous forum

Organized by



FOUNDATION

SITE SECRETARIAT

sitesecretariat@doctaforum.com

www.sitesymposium.com



# Welcome message



#### Welcome message

Welcome to 23rd SITE symposium!

On behalf of the entire Organising Committee, it is an absolute pleasure to be ready to conduct another edition of SITE for you.

After arduous hours of work, our Scientific and Educational Programme will update the most relevant unmet needs and share exciting practical experiences on endovascular techniques from world-class invited faculty. Three main blocks will fill two and a half days of the symposium: lower limb revascularisation, aortic repair and, for this year, we bring back venous disorders.

All delegates, engineers, physicians, nurses and industry representatives, will have the opportunity to interact with all the speakers during the discussion periods and also during the breaks. For young professionals, we offer different competition sessions and, new for this edition, we add an EVAR simulation area including a team competition.

We hope that all attendees will take advantage of the scientific programme and even have some extra time to enjoy the city of Barcelona, with its unique urban architecture.

With our best wishes,

#### The Organizing Committee

THERAPEUTIC



# **SITE Board & Committees**

#### Chariman



*Dr. Vicente Riambau*Hospital Clinic of Barcelona

#### Co-Chairman



*Dr. Nilo Mosquera*CHUS, Santiago de Compostela

#### **Directors**



Jorge Fernandez Noya University Hospital A Coruña (CHUAC)



Fernando Gallardo Quirónsalud Marbella Hospital



Gaspar Mestres
Hospital Clinic of Barcelona



Enrique Puras

Quirónsalud Madrid Hospital



Enric Roche
General University Hospital of
Catalunya, Barcelona



Luis Miguel Salmerón University Hospital San Cecilio, Granada





# **SITE Board & Committees**

#### **NextGen Committee**



Sebastián Fernández University Hospital Navarra, Pamplona



Manuel Hernando Hospital Clínico San Carlos, Madrid



Javier Rio University Hospital Gregorio Marañón, Madrid



Marc Sirvent
General University
Hospital of Granollers,
Barcelona



Xavier Yugueros Hospital Clinic of Barcelona

#### **Vascular Nursing Committee**



Mon Lago CHUS, Santiago de Compostela



Judith Prats Hospital Clinic, Barcelona

#### **Scientific Committee**

Juan Fontcuberta

Jordi Martorell

Fátima Matos

Sherif Sultan

Xavier Yugueros

# **Honorary Committee**

Mariano de Blas

José María Egaña

Xavier Montaña

Juan Carlos Parodi

Tilo Kölbel

M. Matsagkas



Thursday, October 5th, 2023

		Titursuay, Octobe	5 ,2025					
	AUDITORIUM	LIVETRANSMISSION	AULA 14	SEMINAR 4.1	SEMINAR 4.2			
м	REGISTRATION							
	WELCOME AND INTRODUCTION							
	SESSION 1: Hot topics in PAD. LINC @SITE	Live cases in PAD 1						
	Coffee break							
	SESSION 2: Top secrets for PAD treatment. My choice	<b>Live cases</b> in PAD 1 (cont.)			<b>EVAR</b> simulation competition			
	SESSION 3: From nightmares to sweet dreams (or not). Disaster cases. FYA@SITE SESSION 4: Sponsored symposium	<b>Live cases</b> in PAD 2						
П	Lunch							
M	SESSION 6: Hot topics in PAD	<b>Live cases</b> in PAD 3	SESSION 5: Free papers in Vascular Nursing					
	Self-service coffee and tea station							
	SESSION 7: Case in a box	<b>Live cases</b> in PAD 3 (cont.)	SESSION 8: Poster presentation PAD therapy					
	SESSION 9: Controversies in PAD: Amputation epidemic			W1:				
	SESSION 10: Tips & tricks in PAD therapy and diabetic foot			Vascular Nursing Workshop: Ultrasound- guided puncture	EVAR simulation competition			
	SESSION 11: How do I do it? Vascular ART @SITE							
	SESSION 13: Vascular nursing: Fast track in lower limb revascularization		SESSION 12: Challenging cases in PAD therapy					

	AUDITORIUM	LIVE TRANSMISSION	AULA 14	SEMINAR 4.1	SEMINAR 4.2			
	op secrets session. Ascending and arch endorepair. HTDI @ SITE	Live cases						
SESSION 15:	Great debate: Ascending and arch repair. PVI@ SITE	in Aorta 1						
Coffee break								
	ot topics: Aortic dissection. New Frontiers rdiovascular Medicine @ SITE	<b>Live cases</b> in Aorta 1 (cont.)			<b>EVAR</b> simulation competition			
SESSION 17	: Disaster cases. Critical Issues @ SITE		SESSION 18: Free papers in aorta					
SESSION 20: Ra	ndiation exposure reduction. LIVE @ SITE	<b>Live cases</b> in Aorta 2	SESSION 19: Poster presentations Vascular Nursing					
_	Lunch							
	SESSION 21: scular approach for no infrarenal neck & bdomila pathologies. LIVE @ SITE	<b>Live cases</b> in Aorta 2 (cont.)	SESSION 22: Poster presentations aorta					
Self-service coffee and tea station								
SES	SION 23: Innovation session			<b>W2:</b> Vascular Nursing Workshop: Negative				
SESSION 2	1: F/EVAR tips & tricks. SERVEI @ SITE			Pressure Wound Therapy (NPWT)	<b>EVAR</b> simulation competition			
	<b>√ 25:</b> Hot topics in aortic therapy. w technologies. CEC @SITE				-L E <sub>m. L</sub>			
	ascular nursing: A flavor to SITEUpdate.		SESSION 26: Challenging cases in aorta					









#### Saturday, October 7th, 2023

	AUDITORIUM	AULA 14				
АМ	SESSION 28: Endovascular treatment of acute deep vein thrombosis					
	SESSION 30: Endovascular treatment of deep chronic vein insufficiency and/or posthrombotic syndrome	SESSION 29: Free papers in venous				
	Coffee break					
	SESSION 32: Pelvic venous insufficiency and management on compression syndromes	SESSION 31: Poster presentation in venous				
	SESSION 34: What's new and trending in superficial venous	SESSION 33: Challenging cases in venuous				
	AWARDS CEREMONY					
	CLOSING REMARKS					
DΜ	Light snacks and refreshments					

# **Programme**

# Thursday, October 5th, 2023

08:30-10:30

# SESSION 1 HOT topics in PAD: LINC@SITE



Moderators: Sergi Bellmunt, Vicente Riambau Panel: Bruno Migliara, Clàudia Riera, Gaspar Mestres, Sherif El-Kerdawy

# In-depth analysis of the literature: what is the right answer?

BEST-CLI & BASIL-2: an endo first approach is best for treating most CLTI patients (or not) – 7 min. + discussion at the end of the presentation Goncalo Cabral

Discussion

SUPERSURG RCT trial: open surgery is best for treating CFA (or not)

7 min. + discussion at the end of the presentation Koen Deloose

Discussion

# Forget PTX, Limus is the future of fem-pop treatment (or not)

7 min. + discussion at the end of the presentation Michael Lichtenberg

Discussion

Live poll

# How to deal with thrombus? Experience sharing of thrombectomy devices in PAD

**JETi system** - 10 min. + discussion at the end of the session Michael Lichtenberg

**Angiojet system** - 10 min. + discussion at the end of the session Pablo del Canto

**Rotarex/Aspirex system** - 10 min. + discussion at the end of the session Javier Rio

Live poll & discussion

#### Recorded Case 1- Industry-sponsored session

12 min. + discussion at the end of the presentation

LIVE LIVE CASES TRANSMISSION (running in parallel to on-site sessions)

LIVE CASE 1- Industry-sponsored session

LIVE CASE 2 - Performed by Weiguo Fu, Zhong Shan Hospital, Medical

College of Fudan University, Shanghai (China)

10:30-11:00 Coffee break

11:00-11:45 **EVAR Simulation Competition. Round 1.1** 

Room: Seminar 4.2

11:00-12:00 SESSION 2 Top Secrets for PAD treatment. My choice

Room: Auditorium

Moderators: Koen Deloose, Enrique Puras

Speakers: Luis Loureiro, Lieven Maene, Michael Lichtenberg, Esaú Martínez

No fear of brachial access. When is my first option? - 7 min. + discussion at the

end of the presentation

Clàudia Riera

Discussion

My algorithm to cross and the importance of selecting the right wire in

**each situation**– 7 min. + discussion at the end of the presentation

Lorenzo Patrone

Discussion

How to avoid and how to treat the recoil? - 7 min. + discussion at the end of the presentation

Marianne Brodmann

Discussion

**How to treat in-stent restenosis?** - 7 min. + discussion at the end of the presentation

Bruno Migliara

Discussion

Live poll

LIVE

LIVE CASES TRANSMISSIONS (running in parallel to on-site sessions)

LIVE CASE 3 - Industry-sponsored session

#### 12:00-13:00

# SESSION 3 FYA@SITE. From nightmares to sweet dreams (or not)

#### **Disaster cases**



Room: Auditorium

Moderators: Jorge Fernández-Noya, Germano Melissano Panel: Gaspar Mestres, Pablo del Canto, Eric Ducasse, Javier Río

**Disaster case** – 15 min. + discussion at the end of the presentation From the groin to the toes: story of a complex intervention

Lorenzo Patrone

Discussion

**Disaster case** – 15 min. + discussion at the end of the presentation

The only battle you lose is the one you abandon

August Ysa

Discussion

13:00-13:30

# SESSION 4 Industry-sponsored session

Room: Auditorium

13:30-14:00 Lunch

14:00-14:30

# SESSION 5 Free papers Vascular Nursing

Room: Aula 14

Moderators:

Judith Prats, Elena Ouerol

Radial artery resection following catheter rupture: a case report - 7min. +

discussion at the end of the presentation

Montserrat Periañez

Compartment syndrome after acute arterial ischemia. The importance of the nursing role in early detection - 7min. + discussion at the end of the presentation

**Montserrat Palacios** 

Transcatheter Aortic Valve Implantation (TAVI) and repair of abdominal aortic aneurysm in the cardiac hemodynamics laboratory. Case report - 7min. +

discussion at the end of the presentation

Endaitz Estébanez

Live poll

14:00-15:30

# SESSION 6 Hot topics in PAD

Room:

Auditorium

Moderators:

Eric Ducasse, Michael Lichtenberg

Panel:

Bruno Migliara, Lieven Maene, Clàudia Riera, Gonçalo Cabral





**Do BMS still have a role in F-P?** – 7min. + discussion at the end of the presentation

Koen Deloose

Discussion

What is the best endovascular therapy in infrapopliteal vessels?

7min. + discussion at the end of the presentation

Mariano Palena

Discussion

Should the plantar arch be our target? When and how?

7min. + discussion at the end of the presentation

Luis Loureiro

Discussion

Slow flow phenomenon after DCB: what is it and how important is this?

7min. + discussion at the end of the presentation

Marta Lobato

Discussion

Previous endovascular treatment affects future bypass: myth or fact?

7min. + discussion at the end of the presentation

Marta Lobato

Discussion

IVUS: from "no way" to "why not" - 7min. + discussion at the end of the presentation

August Ysa

Discussion

Live poll

Recorded case 2 - Industry-sponsored session

LIVE CASES TRANSMISSIONS (running in parallel to on-site sessions)

LIVE CASE 4 - Industry-sponsored session

15:30-17:30 Self-service tea and coffee station

15:30-16:00 **SESSION 7 CiB1: Case in a box** 

Room: Auditorium

Moderators: Pedro Amorim, Lieven Maene
Panel: Marta Lobato, Pablo del Canto

Recorded case 3 - Industry-sponsored session

Recorded case 4 - Industry-sponsored session

Discussion

15:30-16:00

**SESSION 8** Posters presentation PAD

Room: Aula 14

Moderators: Enrique Puras, Gaspar Mestres

Femoro-popliteal stenting with Supera as a suitable alternative for glass stage III anatomies - 3min. + discussion at the end of the presentation

Andreia Pinelo

Mid-term outcomes of hybrid and endovascular aortic arch surgery

3min. + discussion at the end of the presentation

Miquel Gil

Live poll

16:00-16:45

SESSION 9 VIP@SITE. Controversies in PAD: Amputation epidemic



Room: Auditorium

Moderators: Nilo Mosquera, Franco Grego

Panel: Michelle Antonello, Sherif El-Kerdawy, Gonçalo Cabral, Clàudia Riera

Cost-effectiveness of endovascular treatment, open surgery and primary amputation in CLTI - 7 min. + discussion at the end of the session

Marianne Brodmann

No options patients: when deep venous arterialization and how to do it, when conservative treatment, when primary amputation? - 7 min. + discussion

at the end of the session Bruno Migliara

Live poll & discussion

16:30-18:00 W1- Vascular Nursing Workshop 1: ultrasound-guided puncture

Room: Workshop room - Seminar 4.1

Moderator: Luis Barceló

Panel: Alicia Fernández, Maria Àngles Llauradó, Claudia Corral

16:45-17:30 **EVAR Simulation Competition. Round 1.2** 

Room: Seminar 4.2

16:45-17:30 SESSION 10 Tips & tricks in PAD therapy and diabetic foot

Room: Auditorium

Moderators: Lorenzo Patrone, Marc Sirvent

Panel: Louis Loureiro, Pedro Amorim, August Ysa, Lieven Maene



CO2: when to use it and how to optimize it? - 7 min. + discussion at the end of the

presentation

Mariano Palena

Discussion

How to reduce major amputations in diabetics? Surgical offloading adjuvant techniques and minor surgeries - 7 min. + discussion at the end of the

presentation

Marc Sirvent

Discussion

**Septic foot: extreme limb salvage** - 7 min. + discussion at the end of the presentation

Clàudia Riera

Discussion

Live poll

17:30-18:30

# SESSION 11 How do I do it? Vascular ART@SITE



Room: Auditorium

Moderators: Mahmoud Salah, Jorge Fernández-Noya

Panel: Michael Lichtenberg, Gonçalo Cabral, Koen Deloose, Marc Sirvent

# Management of aorto-iliac occlusion

7 min. + discussion at the end of the presentation

Pedro Amorim

Discussion

**How do I do it?: CERAB** - 7 min. + discussion at the end of the presentation

Alejandro Rodríguez Río

Discussion

**Vessel prep in fem-pop area** - 7 min. + discussion at the end of the presentation

Pablo del Canto

Discussion

# Management of popliteal occlusion

7 min. + discussion at the end of the presentation Lieven Maene

Discussion

# Management of BTK occlusion

7 min. + discussion at the end of the presentation Mahmoud Salah

Discussion

Live poll

18:30-19:00

# SESSION 12 Challenging cases in PAD

Aula 14 Room:

Enrique Puras, Xavier Yugueros Moderators:

Retrograde femoropopliteal recanalization - when backwards is the way

**to go** - 7 min. + discussion at the end of the presentation

Andreia Pinelo

IVUS-guided totally percutaneous femoral - popliteal bypass

(piper-bypass) - 7 min. + discussion at the end of the presentation

Giovanni Feriani

Endovascular repair of aorto-iliac occlusion using a re-entry device (BeBack catheter) and the kissing stent technique

Konstantinos Tzimkas-Dakis

Live poll

SESSION 13 Vascular nursing: fast track in lower limb 18:30-19:15

revascularization

Room: Auditorium

Moderators: Fátima Mato, Claudia Corral

Panel: Carla Blanco, M.ª Teresa Espinosa, José Ramón March

> Characteristics and results of the use of the Mynx Control system in lower limb revascularization - 7 min. + discussion at the end of the presentation

José Ramón March

Discussion

# Friday, October 6th, 2023

08:00-09:30

SESSION 14 Top secret session, HTDI@SITE. Ascending and arch endorepair



Room: Auditorium

Moderators: Vicente Riambau, Germano Melissano Panel: Lauren Chiche, Mauro Gargiulo, Franco Grego

**Endo-Bentall procedure** - 7 min. + discussion at the end of the presentation

Nikolaos Tsilimparis





**Total endovascular repair of the arch with branched endografts** - 7 min. + discussion at the end of the presentation Michele Antonello

**Fenestrated endografts for arch pathology** - 7 min. + discussion at the end of the presentation

Fiona Rohlffs

**Physician-modified endograft in ruptured aortic arch** - 7 min. + discussion at the end of the presentation

Carlos Timaran

Single branch repair for descending thoracic aorta preserving LSA. Initial experience and follow up - 7 min. + discussion at the end of the presentation Vicente Sala

Live poll & discussion

Recorded case 1 - Industry-sponsored session Recorded case 2 - Industry-sponsored session

LIVE

LIVE CASES TRANSMISSIONS (running in parallel to on-site sessions)

**LIVE CASE 1-** Performed by *Giovanni Pratesi*, Università degli Studi di Genova (Italy)

LIVE CASE 2 - Industry-sponsored session

09:30-10:00

# SESSION 15 PVI@SITE Great debate: ascending and arch repair



Room: Auditorium

Moderators: Nikolaos Tsilimparis, Eric Ducasse

Panel: Marina Dias-Neto, Ramiro Trillo, Manuel Alonso, Sergi Bellmunt

**Endo should be the winner** - 7min. + discussion at the end of the session Michele Antonello

**Open will remain the gold standard** - 7min. + discussion at the end of the session Laurent Chiche

Live poll & discussion

10:00-10:30 Coffee break

10:30-11:15 **EVAR Simulation Competition. Round 2.1** 

Room: Seminar 4.2

10:30-11:30

# SESSION 16 Hot Topics: aortic dissection, New Frontiers@SITE



Room: Auditorium

Moderators: Pedro Amorim, Vicente Riambau

Panel: Marina Dias-Neto, Laurent Chiche, Ángel Flores, Sherif El-Kerdawy

# Acute type A aortic dissection: how do you approach today?

7min. + discussion at the end of the session Nikolaos Tsilimparis

Acute and subacute type B dissection: when and how I the aortic septostomy technique - 7min. + discussion at the end of the session

Carlos Timaran

When and how I use Stabilise technique - 7min. + discussion at the end of the session Germano Melissano

Endovascular approach for chronic type B dissection: my most recent tips and tricks - 7min. + discussion at the end of the session Bijan Modarai

**Leave nothing behind** - 7min. + discussion at the end of the session Jordi Martorell

Live poll & discussion

Recorded case 3 - Industry-sponsored session

11:30-12:30

# **SESSION 17**

Disaster cases, Critical Issues@SITE



Room: Auditorium

Moderators: Mauro Gargiulo, Nilo Mosquera

Panel: Sherif Sultan, Gaspar Mestres, Javier Rio, Jorge Fernández-Noya

**Disaster case** - 15 min. + discussion at the end of the presentation

TEVAR misadventure - Giant Laser Fenestration to the rescue

Simon Neequaye

Discussion

**Disaster case** -15 min. + discussion at the end of the presentation

Supraaortic nightmare

Fiona Rohlffs

Discussion



LIVE CASES TRANSMISSIONS (running in parallel to on-site sessions)

LIVE CASE 3 - Industry-sponsored session

LIVE CASE 4 - Industry-sponsored session







12:00-12:30 SESSION 18 Free papers in Aorta

Room: Aula 14

Moderators:

Rosa Villardefrancos

Secondary adjunctive procedure in the interval before completing a twostage b-EVAE for a pararenal abdominal aortic aneurysm – 7min. + discussion at

the end of the presentation Konstantinos Tzimkas-Dakis

Type b thoraco-abdominal aortic dissection repair involving the left common iliac artery in Marfan syndrome: how to manage retrograde

**reperfusion** - 7min. + discussion at the end of the presentation

Rocco Cangiano

A b/FEVAR as treatment to manage CHEVAR-related complications

7min. + discussion at the end of the presentation

Wilson Fabricio Barahona

Live poll

12:30-13:00 SESSION 19 Posters presentations Vascular Nursing

Room: Aula 14

Moderators: Patricia Santos, Judith Prats

Pelvic embolization, a guide for its instrumentation

3min. + discussion at the end of the presentation

Olivia Toledo

Tricuspid valvulopathy, the "forgotten" valve

3min. + discussion at the end of the presentation Iris Dueñas

iris Duenas

Emergency descending aortic replacement with esophagectomy for aortoesophageal fistula – 3min. + discussion at the end of the presentation

Elena Ouerol

Live poll

12:30-14:00 SESSION 20 Radiation exposure reduction, LIVE@SITE



Room: Auditorium

Moderators: Athanasios Giannoukas, Miltiadis Matsagkas

Panel: Simon Neequaye, Marina Dias-Neto, Sara Lojo, Xavier Yuqueros

#### Application of ESVS radiation safety guidelines in EVAR procedures

7min. + discussion at the end of the session Bijan Modarai

Present and future adjuncts looking for a radiation-free endovascular repairs – 7min. + discussion at the end of the session

Fiona Rohlffs

**IVUS in my daily live** - 7min. + discussion at the end of the session Ángel Flores

# Update on robotics for EVAR/TEVAR procedures

7min. + discussion at the end of the session Celia Riga

#### Live poll

Recorded case 4 - Industry-sponsored session

Recorded case 5 - Industry-sponsored session

Recorded case 6 - Industry-sponsored session

Recorded case 7 - Industry-sponsored session

Recorded case 8 - Industry-sponsored session

Recorded case 9 - Industry-sponsored session

Recorded case 10 - Industry-sponsored session

14:00-14:30 Lunch

14:30-16:00 SESSION 21 iMAC@SITE. The best endovascular approach for no infrarenal neck & thoracoabdominal pathologies



Room: Auditorium

Moderators: Vicente Riambau, Mohamed Hosni

Panel: Carlos Timaran, Manuel Hernando, Sherif El-Kerdawy, Miltiadis Matsagkas

Fenestration is outdated: off the shelf branched therapy is the way to go

 $7min.+discussion\ at\ the\ end\ of\ the\ session$ 

Said Ahisi

#### Fenestration is outdated: branched therapy is the way to go

7min. + discussion at the end of the session Mauro Garqiulo

# Surgeons modified endografts can fill the gap

7min. + discussion at the end of the session

Nikolaos Tsilimparis

# Fenestration still the way to go: we even need new platforms

7min. + discussion at the end of the session

Carlos Timaran

**There is no good technique** - 7min. + discussion at the end of the session Sherif Sultan

**Still any room for parallel grafts?** - 7min. + discussion at the end of the session Jean Paul de Vries

**Spinal cord protection strategies** - 7min. + discussion at the end of the session Rosa Villardefrances

Live poll & discussion

15:30-16:00

# **SESSION 22** Posters presentation Aorta

Room:

Aula 14

Moderators:

Jacques Busquet, Sebastián Fernández

TEVAR with unusual access and complications in a patient with multiple vascular pathologies - 3min. + discussion at the end of the presentation Rolf Dammrau

Post-surgical management of complicated type B aortic dissection: everything is crucial for a successful outcome

3min. + discussion at the end of the presentation

Clara Raventós

Isolated intramural hematoma of superior mesenteric artery

3min. + discussion at the end of the presentation

Marta Ascione

Live poll

16:00-18:00 Self-service tea and coffee station

16:00-17:00

# **SESSION 23** Innovation session



Room: Auditorium

Moderators: Vicente Riambau, Montserrat Daban Panel: Enric Roche, Jordi Martorell, Nikolaos Tsilimparis

Presentation: BioCAT - 3min.

Innovation projects presentations

NIMBLE: creating a standard of care for patients with implanted stents

7min. + discussion at the end of the presentation

Oriol Iborra

INTARA or how to make angioplasty smart and great again (the MAGA

**project)** - 7min. + discussion at the end of the presentation

David Martínez

AneurEasy (Avoid missalaignment in FEVAR)

7min. + discussion at the end of the presentation

Ciro Baeza

Al and automated segmentation for evaluation of stroke risk with carotid

**lesion:** a **dream is starting** - 7min. + discussion at the end of the presentation

*Eric Ducasse (presentation out of competition)* 

16:00-18:00 W2-Vascular Nursing Workshop 2: Negative Pressure Wound Therapy

(NPWT)

Room: Workshop room - seminar 4.1

Moderator: Sonia Riera

17:00-17:45 EVAR Simulation Competition. Round 2.2

Room: Seminar 4.2

17:00-18:00 SESSION 24 F/EVAR tips & tricks, SERVEI@SITE

Moderators: Nilo Mosquera, Simon Neequaye

Panel: Celia Riga, Marina Dias-Neto, Federico Bastos-Gonçalves, Gaspar Mestres

Are all deflectable Sheaths the same? My tips and tricks

7min. + discussion at the end of the session

Sebastian Fernández

# 3D morphologic analysis of BECS post FEVAR accommodates a new classification for complications and guide reinterventions

7min. + discussion at the end of the session Jean Paul de Vries

# Next generation bridge stents. Do we need any specific technique to use

**them?** - 7min. + discussion at the end of the session Nikolaos Tsilimparis

#### FEVAR in post dissection TAAA: when and how

7min. + discussion at the end of the session Giovanni Pratesi

# Facilitated access in complex endovascular procedures

7min. + discussion at the end of the session Aleiandro Rodríauez Río

Live poll

#### Recorded case 11 - Industry-sponsored session

18:00-19:00 SESSION 25 HOT Topics in Aortic Therapy. New technologies

Room: Auditorium

Moderators: Eric Ducasse, Vicente Riambau

Panel: Federico Bastos-Goncalves, Piotr Szopinski, Celia Riga, Manuel Hernando

# Advanced imaging technologies: advanced fusion

7min. + discussion at the end of the session

Simon Neequaye

**Advance diagnostic technology** - 7min. + discussion at the end of the session Sara Lojo

# Al and endoleak detection and evaluation during AAA follow-up:

it works nicely! - 7min. + discussion at the end of the session

Fric Ducasse

# Artificial intelligence and automated segmentation for AAA follow-up: the future is now! - 7min. + discussion at the end of the session

Eric Ducasse

Artificial intelligence can predict risk of complications after endovascular aneurysm repair - 7min. + discussion at the end of the session

Juliette Raffort-Lareyre





Colt 2.0 - a new device with inner branches for treating TAAA.

Concept and early clinical results - 7min. + discussion at the end of the session

Piotr Szopinski

Live poll & discussion

19:00-19:30 SESSION 26 Challenging cases in Aorta

Room: Aula 14

Moderators: Franco Greao

Panel: Federico Bastos-Gonçalves

Custom made device with inner branches for type Ia endoleak treatment

**after failed ChEVAS** - 7min. + discussion at the end of the presentation

Konstantinos Tzimkas-Dakis

Tricky challenges in complex EVAR. Case report

7min. + discussion at the end of the presentation

Amaia Echaide

Live poll & discussion

19:00-19:30 SESSION 27 Vascular nursing: A flavour to SITEUpdate. Challenges for

nursing in aortic team setup

Room: Auditorium

Moderators: Fátima Mato, Elena Querol Panel: V. Riambau, Celia Riga

# Saturday, October 7th, 2023

08:30-09:30 SESSION 28 Endovascular treatment of the acute deep vein thrombosis

Room: Auditorium

Moderators: Enric Roche

Panel: Esaú Martínez, Luis Loureiro

**Evidence on medical treatment of acute DVT** 

7min. + discussion at the end of the session

Manel Monreal



#### Are there evidenced indications for an endovascular treatment of an acute DVT - 7min. + discussion at the end of the session

Houman Jalaie

#### Current and new tools to improve results. What we need

7min. + discussion at the end of the session Efthimios Avgerinos

#### Limitations and opportunities. How to manage the paradigm shift

7min. + discussion at the end of the session Luis Izauierdo

#### Live poll & discussion

Marta Ramírez

**Recorded case 1** - 7 min. + discussion at the end of the presentation

Acute deep venous thrombosis from calf to iliac veins Efthimios Avgerinos

09:30-10:00

# **SESSION 29** Free papers in Venous

Aula 14 Room:

Enric Roche, Juan Fontcuberta Moderators:

#### Outcomes of pharmacomechanical thrombectomy devices in the treatment of venous thrombotic disease

7min. + discussion at the end of the presentation Mensur Koso

# Vena cava syndrome as first manifestation of lung cancer and its endovascular approach: case report

7min. + discussion at the end of the presentation Francisco Basílio

# Status of educational content on interventional venous procedures and diseases: a machine learning algorithm approach

7min. + discussion at the end of the presentation Mensur Koso

Live poll

09:30-11:15 SESSION 30 Endovascular treatment of deep chronic vein insufficiency and or post-thrombotic syndrome

Room: Auditorium
Moderators: Enrique Puras

Panel: Luis Izquierdo, Marta Ramírez

#### What challenges do we face? What is the dimension of the problem?

7min. + discussion at the end of the session

Esaú Martínez

# Medical and non-surgical management of deep CVI

7min. + discussion at the end of the session

Sergi Bellmunt

#### Pure endovascular approach to the problem

7min. + discussion at the end of the session

Houman Jalaie

#### Combined (open & endo) approach to the problem

7min. + discussion at the end of the session

Houman Jalaie

**Industry - Sponsored presentation -** 7min. + discussion at the end of the session

Live poll & discussion

Gemma Arnedo

11:15-11:30 Coffee break

11:30-12:00 SESSION 31 Posters presentation Venous

Room: Aula 14

Moderators: Enrique Puras, Luis Loureiro

Procedural and Clinical Outcomes of Venous Stenting for Patients with Superior Vena Cava Syndrome - 3min. + discussion at the end of the presentation Mensur Koso

Long-Term Clinical Outcomes and Patency Assessments of Venous Stents for the Treatment of Iliocaval Deep Venous Disease – 3min. + discussion at the end

of the presentation Mensur Koso



Efficacy and Outcomes of Inferior Vena Cava Filters in High-Risk Orthopedic Surgery Patients - 3min. + discussion at the end of the presentation

Mensur Koso

Live poll

11:30-12:40 SESSION 32 Pelvic venous insufficiency and management

on compression syndromes

Room: Auditorio
Moderators: Enric Roche

Panel: Octavio Cosín, Luis Izquierdo

Correct diagnosis and problem dimension of pelvic congestion syndrome

7min. + discussion at the end of the session

Mark Whiteley

Planning for treatment: material and strategies in PCS

7min. + discussion at the end of the session

Marta Ramírez

Venous Compression syndromes. When should we intervene?

7min. + discussion at the end of the session

Rubén Rodríguez-Carvajal

Endovascular first also in pelvic venous disorders

7min. + discussion at the end of the session

Efthimios Avgerinos

Open surgery in Venous compression syndromes. Tips and ticks

7min. + discussion at the end of the session

Alejandro Rodríguez Morata

Live poll & discussion

Enric Roche

12:00-12:30 SESSION 33 Challenging cases in Venous

Room: Aula 14

Moderators: Sergi Bellmunt, Esaú Martinez

Endovascular Reconstruction of Iliocaval Confluence (ERICC) as a gateway for kidney transplantation - Enhancing kidney transplantation success through vascular surgery expertise

7min. + discussion at the end of the presentation

Andreia Pinelo





# Combined sirolimus and sclerotherapy approach in the treatment of infiltrative non-resectable venous malformation

7min. + discussion at the end of the presentation Andreia Pinelo

Live poll

12:40-13:45 SESSION 34 What's new and trending in superficial venous insufficiency

Room: Auditorium

Moderators: Juan Fontcuberta

Panel: Mark Whiteley, Rubén Rodríguez-Carvajal

Ecotherapy for varicose veins. What have we already learnt in last two

**years?** - 7 min. + discussion at the end of the presentation

Mark Whiteley

**Spanish experience with ecotherapy**- 7 min. + discussion at the end of the presentation Luis Izquierdo

Different treatment strategies for glue compared to thermoablation How to select the procedure? - 7 min. + discussion at the end of the presentation Juan Fontcuberta

Non-thermal non-tumescent solutions. New applications?

7 min. + discussion at the end of the presentation

Octavio Cosín

Has foam sclerotherapy alone a role in varicose veins?

7 min. + discussion at the end of the presentation Enric Roche

Live poll & discussion

Esaú Martinez

Recorded case - Echotherapy with Sonovein. Advances to date.

7 min. + discussion at the end of the presentation

Mark Whiteley

13:45-14:00 Awards ceremony

14:00-14:05 Closing remarks

14:05 Light snacks and refreshments







# List of Industry - Sponsored sessions

#### SESSIONS AND PRESENTATIONS

Thursday, October 5th, 2023

SESSION 4 Sponsored symposium - Supported by iVascular

Moderator: Vicente Riambau

Iliac stenting approach, covered stents and BMS

Complex iliac treatment with a new generation covered stent - 15 min

August Ysa

Is there still a role for BMS in the iliac artery? - 15 min

Lieven Maene

Saturday, October 7th, 2023

SESSION 30 Endovascular treatment of deep chronic vein insufficiency and or post-thrombotic syndrome

Moderators: Enrique Puras

Panel: Luis Izquierdo, Marta Ramírez

36-month results of Medtronic's ABRE venous stent study.

**Durability is important - Supported by Medtronic** 

7min. + discussion at the end of the session

Marta Ramírez

#### **RECORDED CASES**

Thursday, October 5th, 2023



RECORDED CASES (presented at the end of the session)

08:30-10:30

SESSION 1

**RECORDED CASE 1** 



Supported by Boston Scientific

Is it still possible to "leave nothing behind "when facing heavily calcified vessels? The JetStream system August Ysa







14:00h-15:30

#### SESSION 6

#### **RECORDED CASE 2**



Supported by Lexel/Veryan BioMimics 3D Vascular Stent System. Swirling flow and Biomechanical performance Elena Herrero

15:30h-16:00

# **SESSION 7**

#### **RECORDED CASE 3**



**TERUMO** Supported by Terumo NaviTrack update Jorge Vilariño

#### **RECORDED CASE 4**



TERUMO Supported by Terumo

Renzan pushing boundaries

Marc Sirvent

Friday, October 6th, 2023

09:00h-09:30

**SESSION 14** 

#### **RECORDED CASE 1**



Supported by WLGORE

GORE® EXCLUDER® Conformable AAA Endoprosthesis utility in anterior-posterior angulation

Vicente Sala





#### **RECORDED CASE 2**



TERUMO Supported by Terumo Aortic

**Aortic** Application of the Relay Triple Branch device for aortic arch aneurysm

Piotr Szopinski

10:30h-11:30

#### **SESSION 16**

#### **RECORDED CASE 3**



Supported by Cook Medical

How to optimize the patency of the visceral vessels in fenestrated endovascular repair

Sebastián Fernández

12:30-14:00

#### SESSION 20

#### **RECORDED CASE 4**



Supported by Cardiva

The benefit from Fenestrated TREO graft and iCover bridging stent: a challenging FEVAR case Vicente Riambau

#### RECORDED CASE 5



Advantages of using INCRAFT system to treat ruptured abdominal aortic aneurysm Javier Rio

#### **RECORDED CASE 6**



Supported by Bendo

The MINOS low-profile aortic endograft: Easy solutions for easy and not-so easy cases Andrés Álvarez-Salgado

#### **RECORDED CASE 7**



Supported by Cook Best practices to manage TAA repair Rosa Villardefrancos

#### **RECORDED CASE 8**



Supported by Endospan NEXUS DUO the new double branch device - from features to clinical practice Michele Antonello

#### **RECORDED CASE 9**



Supported by Cook

T-Branch - tips& tricks and no-do rules to success Francisco Gómez

#### **RECORDED CASE 10**

**Medtronic** Supported by Medtronic

A master ESAR case: tips and tricks

Vicente Riambau

#### **RECORDED CASE 11**



Supported by Balt Visceral artery aneurysm (VAA) embolization Nilo Mosquera







#### LIVE CASES TRANSMISSION

# Thursday, October 5th, 2023



# LIVE CASES TRANSMISSION (running in parallel to on-site sessions)

Starting at 08:30

#### **LIVE CASE 1**



Supported by ShockWave Medical

Performed by *Dr. Marc Sirvent*, Hospital Universitari General de Granollers, Barcelona (Spain)

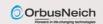
Starting at 12:00

#### **LIVE CASE 3**





Supported by Logimed, Bendo and OrbursNeich



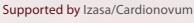
ndo Perfor

Performed by *Dr. Marc Sirvent*, Hospital Universitari General de Granollers, Barcelona (Spain)

Starting at 15:00

#### **LIVE CASE 4**







Performed by *Mariano Palena*, Policlinico Abano Terme (Italy)







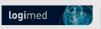
# Friday, October 6th, 2023



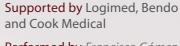
# LIVE CASES TRANSMISSION (running in parallel to on-site sessions)

Starting at 08:00

**LIVE CASE 2** 







Performed by Francisco Gómez, Peset University Hospital, Valencia (Spain)

Starting at 12:00

**LIVE CASE 3** 



Supported by Lombard Medical

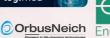
Performed by Jorge Fernández-Noya, University Hospital A Coruña (Spain)

**MicroPort** 

X Endovastec

**LIVE CASE 4** 





Supported by Logimed, Bendo and OrbursNeich

Performed by Pablo del Canto, Cabueñes University Hospital, Gijón (Spain)



ENDOVASCULAR

THERAPEUTIC





# EVAR simulation competition - Room: Seminar 4.2







#### EVAR SIMULATION COMPETITION FORYOUNG TALENTS

#### DESCRIPTION AND RULES

- 4 aortic teams per round, constituted by 2 participants each, younger than 39yo. (8 participants per round)
- · 2 SITE faculty as convenors
- All participants must be registered one week before \$ITE 2023 via congress website. Note: participants must be first registered for SITE 2023 and additionally will be able to register for the competition. Registration for competition is free of charge.
- 2 EVAR cases per team: each team will participate in 2 rounds so that both team members can take the lead in each case. Cases will be based in infrarenal AAA.
- 2 rounds per team (45min each). One in the morning and one in the afternoon.

#### Case phases:

Planning and sizing of the case: (10-15min) Measures will be given to all teams as a starting point

Q Planning evaluation by convenors (2min)

4 EVAR stations for cases simulations (20min)

Goal: correctly perform a virtual EVAR procedure: jury will consider 2 main aspects:

Shortest period of time

Quality of performance

Prize: 2 Travel grants for SITE 2024 and competition diplomas

#### CHALLENGE YOURSELF AND DEMONSTRATE YOUR SKILLS!

**Cordis** 

Supported by:



Medtronic



# **Invited Faculty**

- Said Abisi, Guys and St Thomas' Hospitals, London (UK)
- Manuel Alonso, Central University Hospital Asturias (HUCA), Oviedo (Spain)
- Andrés Álvarez-Salgado, University Hospital Cabueñes, Gijón (Spain)
- Pedro Amorim, Santa Maria Hospital, Lisbon (Portugal)
- Michelle Antonello, University of Padova (Italy)
- Gemma Arnedo, Hospital Clínic Barcelona (Spain)
- Efthimios Avgerinos, Athens Medical Group (Greece)
- Luis Barceló, Hospital Clínic Barcelona (Spain)
- Frederico Bastos Goncalves, Hospital de Santa Marta, CHLC, Lisbon (Portugal)
- Sergi Bellmunt, University Hospital Vall d'Hebron, Barcelona (Spain)
- Carla Blanco, Hospital Clínic Barcelona (Spain)
- Marianne Brodmann, Medical University of Graz (Austria)
- Jacques Busquet, Clinique Chirurgicale Val d'Or Saint Cloud, Paris (France)
- Gonçalo Cabral, Hospital Da Luz, Lisbon (Portugal)
- Laurent Chiche, Tertiary Aortic Center. Pitie-Salpetriere University Hospital, Paris (France)
- Claudia Corral, Hospital Clínic Barcelona (Spain)
- Octavio Cosín, Delarra Clinic, Denia (Spain)
- Montserrat Dabán, BioCat, Barcelona (Spain)
- Pablo Del Canto, University Hospital Cabueñes, Gijón (Spain)
- Koen Deloose, AZ Sint-Blasius, Dendemonde (Belgium)
- Marina Dias-Neto, Sao Joao Hospital, Porto (Portugal)
- Eric Ducasse, University Hospital of Bordeaux (France)
- Ma Teresa Espinosa, Hospital Clínic Barcelona (Spain)
- Sebastián Fernández, Univ. Hospital of Navarra, Pamplona (Spain)
- Alicia Fernández, Hospital Clínic Barcelona (Spain)
- Jorge Fernández-Noya, University Hospital A Coruña -CHUAC- (Spain)
- Ángel Flores, Toledo University Hospital (Spain)
- Juan Fontcuberta, La Zarzuela University Hospital and La Moraleja University Hospital, Madrid (Spain)
- Weiguo Fu, Zhong Shan Hospital, Medical College of Fudan University, Shanghai (China)
- Fernando Gallardo, Quirónsalud Marbella Hospital (Spain)
- Mauro Gargiulo, IRCCS S. Orsola Hospital, Bologna (Italy)

# **Invited Faculty**

- Athanasios Giannoukas, Larissa University Hospital (Greece)
- Francisco Gómez, Dr. Peset University Hospital, Valencia (Spain)
- Franco Grego, University of Padova (Italy)
- Manuel Hernando, Hospital Clínico San Carlos, Madrid (Spain)
- Elena Herrero, Jaen University Hospital (Spain)
- Mohamed Hosni, Cairo University (Egypt)
- Luis Izquierdo, University Hospitals HM Montepríncipe & HM Puerta del Sur, Madrid (Spain)
- Houman Jalaie, European Venous Center Aachen-Maastricht (Germany)
- *Michael Lichtenberg*, Hochsauerland Clinic, Arnsberg (Germany)
- María Àngels Llaurado, Hospital Clínic Barcelona (Spain)
- Marta Lobato, University Hospital Cruces, Bilbao (Spain)
- Sara Loio, Álvaro Cunqueiro Hospital, Vigo (Spain)
- Luis Loureiro, Centro Hospitalar Universitário de Santo António, Porto (Portugal)
- Lieven Maene, OLV Hospital, Aalst (Belgium)
- José Ramón March, University Hospital Getafe (Spain)
- Esaú Martínez, Mataró Hospital (Spain)
- Jordi Martorell, IQS School of Engineering, Barcelona (Spain)
- Fátima Mato, Santiago de Compostela University Hospital (Spain)
- Miltiadis Matsagkas, Larissa University Hospital (Greece)
- Germano Melissano, San Raffaele Hospital, Milan (Italy)
- Gaspar Mestres, Hospital Clínic, Barcelona (Spain)
- Bruno Migliara, Pederzoli Hospital, Verona (Italy)
- Bijan Modarai, King's Collegue London (UK)
- Manuel Monreal, Germans Trias i Pujol Hospital, Badalona (Spain)
- Nilo Mosquera, Santiago de Compostela University Hospital Complex (Spain)
- Simon Neequaye, Royal Liverpool University Hospital (UK)
- Sherif Omar El Kerdawy, Helwan University, Cairo (Egypt)
- Mariano Palena, Policlinico Abano Terme (Italy)
- Lorenzo Patrone, London North West Healthcare NHS Trust, London (UK)
- Giovanni Pratesi, Università degli Studi di Genova (Italy)
- Judith Prats, Hospital Clínic, Barcelona (Spain)
- Enrique Puras, Quirónsalud Madrid Hospital (Spain)

# **Invited Faculty**

- Elena Querol, Hospital Clínic, Barcelona (Spain)
- Juliette Raffort-Lareyre, Medical Biology CHU Nice (France)
- Marta Ramírez, La Luz Hospital, Madrid (Spain)
- Vicente Riambau, Hospital Clínic, Barcelona (Spain)
- Clàudia Riera, University Hospital Germans Trias i Pujol, Barcelona (Spain)
- Sonia Riera, Hospital Clínic Barcelona (Spain)
- Javier Rio, University Hospital Gregorio Marañón, Madrid (Spain)
- Enric Roche, Sagrat Cor University Hospital, Barcelona (Spain)
- Alejandro Rodríguez Río, Santiago de Compostela University Hospital Complex (Spain)
- Alejandro Rodríguez-Morata, Quirónsalud Málaga Hospital (Spain)
- Rubén Rodríguez-Carvajal, Quirónsalud Campo de Gibraltar Hospital (Spain)
- Fiona Rohllfs, University Medical Center Hamburg-Eppendorf (Germany)
- Vicente Sala, Hospital Clínico Valencia (Spain)
- Mahmoud Salah, Saudi German Hospital, Jeddah (Saudi Arabia)
- Patricia Santos, Hospital Clínic, Barcelona (Spain)
- Marc Sirvent, Granollers University Hospital, Barcelona (Spain)
- Sherif Sultan, Galway Clinic, Galway (Ireland)
- Piotr Szopinski, Institute of Hematology and Transfusion Medicine, Warsaw (Poland)
- Celia Theodoreli-Riga, Imperial College Healthcare NHS Trust, London (UK)
- Carlos Timaran, University of Texas Southwestern Medical Center (United States)
- Ramiro Trillo, Santiago de Compostela University Hospital Complex (Spain)
- Nikolaos Tsilimparis, Ludwig Maximilian University Hospital, Munich (Germany)
- Jorge Vilariño, University Hospital A Coruña -CHUAC- (Spain)
- Rosa Villardefrancos, Ourense Complex Hospital (Spain)
- Jean Paul de Vries, University Medical Centre Groningen (The Netherlands)
- Mark Whiteley, St. Bartholomew's Hospital, London (UK)
- August Ysa, University Hospital of Cruces, Bilbao (Spain)
- Xavier Yugueros, Hospital Clínic, Barcelona (Spain)

# **Associated Faculty**

- Marta Ascione, Policlinico Umberto I, Rome (Italy)
- Ciro Baeza, University Hospital Fundación Jiménez Díaz, Madrid (Spain)
- Wilson Fabricio Barahona, Hospital Clínic, Barcelona (Spain)
- Francisco Basílio, Centro Hospitalar Vila Nova de Gaia (Portugal)
- Rocco Cangiano, Sapienza University of Rome (Italy)
- Raquel Chavez Abiega, Hospital Parc i Taulí (Spain)
- Rolf Dammrau, Helios Klinikum Siegburg (Germany)
- Iris Dueñas, Hospital Clínic, Barcelona (Spain)
- Amaia Echaide, Dr. Peset University Hospital, Valencia (Spain)
- Endaitz Estébanez, Hospital Clínic, Barcelona (Spain)
- Giovanni Feriani, Pederzoli Hospital Peschiera del Garda (Italy)
- Victoria Gamé, Hospital Clínic, Barcelona (Spain)
- Miguel Gil, Germans Trias i Pujol Hospital, Badalona (Spain)
- Oriol Iborra, NIMBLE Diagnostics, Institut d'investigació Germans Trias i Pujol (Spain)
- Mensur Koso, Ohio State University College of Medicine (USA)
- Giorgio Luoni, Hospital Clínic, Barcelona (Spain)
- Marina Magán, Ourense Complex Hospital (Spain)
- Inmaculada Manrubia, San Cecilio University Clinic Hospital (Spain)
- Jordi Marginet, Hospital Clínic, Barcelona (Spain
- Elena Martín, University Hospital Gregorio Marañón, Madrid (Spain)
- David Martínez, Dr. Balmis Hospital, Alicante (Spain)
- Giulia Ongaro, University of Padua (Italy)
- Bauyrzhan Ormanov, Institute of cardiology and internal diseases (Kazakhstan)
- Montserrat Palacios, Hospital Clínic, Barcelona (Spain)
- Javier Pérez, Puerta del Mar Hospital, Cádiz (Spain)
- Montserrat Periañez, Hospital Clínic, Barcelona (Spain)
- Andreia Pinelo, Centro Hospitalar Universitário do Porto (Portugal)
- Clara Raventós, Hospital Clínic, Barcelona (Spain)
- Mohamed Shafi Mahboob Ali, Advance Medical and Dental Institute (Malaysia)
- Estefanía San Ginés, Cabueñes University Hospital (Spain)
- Konstantinos Tzimkas-Dakis, University General Hospital of Larissa (Greece)
- Olivia Toledo, Quirón Pozuelo Hospital, Madrid (Spain)
- Andrea Xodo, Ospedale San Bortolo di Vicenza (Italy)





# **Sponsors**

We would like to sincerely think the following companies for their support of SITE Barcelona 2023.



Abbott



**ARTIVION** 









































**Medtronic** 
















# Advanta V12 balloon expandable covered stent

# Right from the start Still going strong

Advanta V12 is first to market balloon expandable, fully encapsulated stent that has served more than 700,000 patients. Known for its precision and predictability – the versatile Advanta V12 has been meeting the needs of surgeons and patients for 20 years, and is the only durable solution backed up by decades of real-world evidence and more than 550 publications.

getinge.com

GETINGE 🗱









Tuesday, November 14 - Saturday, November 18, 2023



BARCELON

## **General Information**

#### Venue



School of Medicine, University of Barcelona, Spain

C/ de Casanova, 143, 08036 Barcelona, Spain

#### Internet access

Network: bocehx.tmp Password: vasr57

#### Social event

Friday 6th Oct. at 20.30h

Casa Fuster, Pg. de Gràcia, 132, 08008 Barcelona, Spain (Limited seats. Only with invitation ticket)

# How to get there

#### FROM THE AIRPORT

- Taxi: 20 mins
- Public transportation: 40 mins



#### FROM TRAIN STATION (Estació de Sants):

- Taxi: 9 mins
- Public transportation: 9 mins



Tickets for metro and bus can be purchased at the metro stations and bus stops

#### **Technical Secretariat**



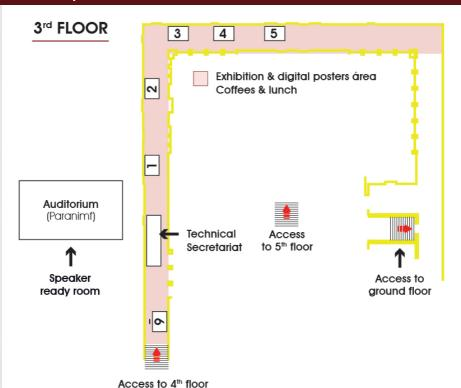
sitesecretariat@doctaforum.com

# Contact telephone numbers during the congress:

+34 686 197 034

+34 648 127 792

# Venue map and exhibition



#### STAND NUMBER/EXHIBITION

- 1 iVascular
- 2 Cardiva
- 3 Scitechmed
- 4 Ziehm
- 5 ShockWave Medical
- 6 PEO Medical Education

#### **INDEX - FLOORS**

#### **GROUND FLOOR**

Faculty Lounge

#### 3rd FLOOR

Auditorium, exhibition and F&B area

#### 4th FLOOR

Seminar 4.1 (workshops)

Seminar 4.2 (EVAR simulation competition)

#### 5th FLOOR

Aula 14 (competitive sessions)

#### MedTech



The MedTech Europe Code of Ethical Business Practice regulates all aspects of the industry's relationship with Healthcare Professionals (HCPs) and Healthcare Organizations (HCOs), such as company-organized events, arrangements with consultants, research and financial support to medical education, amongst others. It also introduces an independent enforcement mechanism.

Such a Code is key as it aims at ensuring that all interactions between companies and Healthcare Professionals (HCPs) and Healthcare Organizations (HCOs), such as hospitals and clinics, are ethical and professional at all times, and beyond criticism to maintain the trust of regulators, and – most important of all – patients. MedTech Europe is committed to promote legitimate and ethical business practices, encouraging responsible and ethical interactions with HCPs and HCOs.

Both Endovascular Foundation (symposium organizer) and Doctaforum Medical Marketing Specialists (Technical Secretariat) are current Trusted Partners to the Ethical Charter of Ethical Medtech according with the MedTech Europe Code of Ethical Business Practice.

SITE Barcelona 2023 has been found COMPLIANT in accordance with the principles and standards set out in the MedTech Europe Code of Ethical Business Practice (event ref. EMT30286).

#### **EACCME** accreditation



Accreditation by the EACCME means that the CME/CPD activity provided is of high scientific value, is free of commercial bias and promotes active adult learning.

This is of paramount importance to doctors who need to report to their National Accreditation Authority on their CME/CPD activity over a certain period of time, and this even more now that many national systems are (becoming) mandatory and not voluntary.

As all 8 accredited events are published on the EACCME platform, doctors can easily find an EACCME accredited event to attend according to their field of interest.

By attending an EACCME accredited event, they will be able to obtain European CME credits (ECMEC) which are recognized not only in a majority of European countries (with which the EACCME has signed agreements), but also in the USA and Canada. By handing in their EACCME certificate to their National Accreditation Authority, their credits will automatically be recognized and converted into national credits.

23<sup>rd</sup> International Symposium on Endovascular Therapeutics (SITE Barcelona 2023), Barcelona, Spain, 05/10/2023-07/10/2023 has been granted 19 European CME credits (ECMEC®s) by the European Accreditation Council for Continuing Medical Education (EACCME®).

Participants will be able to download the certificate from the website after the congress.

#### Certificate of attendance

Participants will be able to download the certificate from the website after the congress.



ENDOVASCULAR THERAPEUTICS







BARCELON/

#### Save the date 2024



Organized by

# ENDOVASCULAR

FOUNDATION

Calle Rocafort, 174-Esc. 1-6-2; 08029 Barcelona Phone: +34 932 155 989 / +34 648 900 641 contact@endovascularfoundation.org

Technical Secretariat



Monasterios de Suso y Yuso 34, 3a pta, 28049 Phone: +34 913 720 203 info@doctaforum.com